



introduction to fwd

fwd are experienced design consultants specialising in the design of unique pedestrian and transport wayfinding and information systems that communicate the identity and navigation of places and spaces. We have extensive national and international experience working across public and private sectors and have the proven tools to deliver the highest standards of accessible information and fit for purpose signage product, detailed for durability and ease of updating.

As experts in the design and implementation of pedestrian wayfinding systems we recognise that

not everyone has the budget to fund bespoke design. We have addressed this challenge with the creation of our own range of quality-designed signage systems developed from our best practice experience and standards. Our ready-to-go systems are modular and can be easily and quickly customized to reflect your brand and to create a unique local design solution.

To deliver a quality installation we partner with specialist manufacturers we know well from previous collaborations implementing many world-class wayfinding and signage projects. As the supplier they will

support you by having your signage installed within a short lead time and because the fwd product ranges are already designed, developed and tested, we can provide up front costs helping you accurately budget projects from the very start.

Alternatively you can tender your procurement with confidence, knowing the end result will be of the highest quality design and manufactured to your precise specifications.

We can support the supply of our signage ranges with our consultancy services including wayfinding, identity, graphic and map design services.


www.fwdesign.com

kara is the speedy installer

kara is a brand new innovative signage system designed to bring a quality specification to high street statutory signage at a cost effective price.

A post mounted system designed to quickly and easily fit around existing posts or lamp posts of any size using standard Signfix clamping fixings. A small number of standard system components deliver a range of different sign configurations offering a breadth of flexibility and versatility of application.





fw.d sign solutions

product family



fw.d sign solutions










wide post wide plinth large post large plinth

fw.d sign solutions

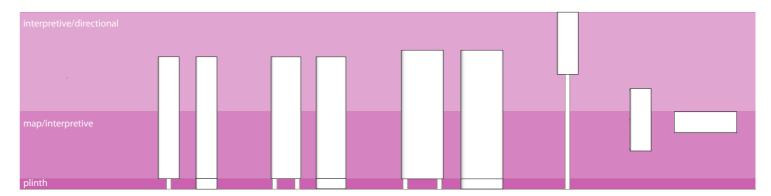




slim post



family members



dimensions

H 2519mm x W 400mm X D 205mm

overview

Fabricated aluminium panels with polyester powder coat finish, masked and sprayed. Double panels fit around a 100mm square post.

Signs are built up from the bottom up with a top cap securely locking the panels in place.

information

Vinyl graphics or digitally printed vinyls applied to panels with a clear polyurethabe laquer providing high levels of durability.

options

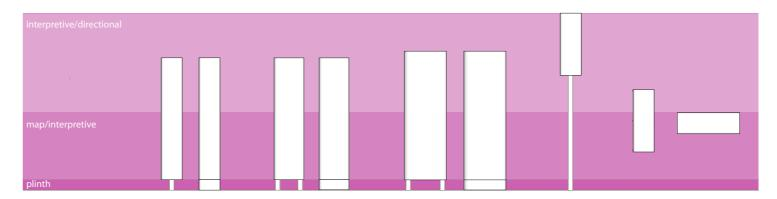
Due to the nature of sign construction the sign can be made to any height within manufacturing capabilities.



slim plinth



family members



dimensions

H 2519mm x W 400mm X D 205mm

overview

Fabricated aluminium panels with polyester powder coat finish, masked and sprayed. Double panels fit around a 100mm square post.

Signs are built up from the bottom up with a top cap securely locking the panels in place.

information

Vinyl graphics or digitally printed vinyls applied to panels with a clear polyurethabe laquer providing high levels of durability.

plinth

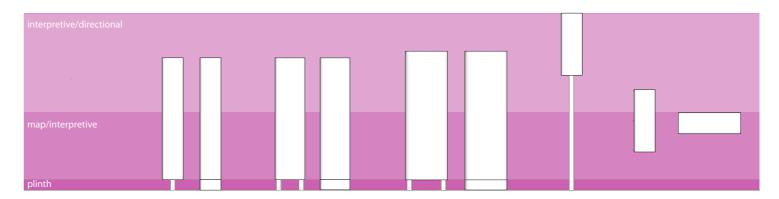
Fabricated 316 Grade stainless steel plinth with a horizontal brushed finish.

options

Due to the nature of sign construction the sign can be made to any height within manufacturing capabilities.



family members



dimensions

H 2519mm x W 650mm X D 205mm

overview

Fabricated aluminium panels with polyester powder coat finish, masked and sprayed. Double panels fit around a 100mm square post.

Signs are built up from the bottom up with a top cap securely locking the panels in place.

information

Vinyl graphics or digitally printed vinyls applied to panels with a clear polyurethabe laquer providing high levels of durability.

options

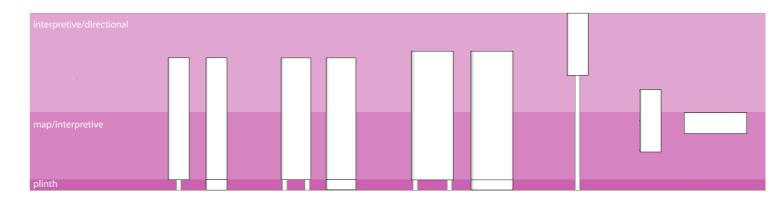
Due to the nature of sign construction the sign can be made to any height within manufacturing capabilities.



wide plinth



family members



dimensions

H 2519mm x W 650mm X D 205mm

overview

Fabricated aluminium panels with polyester powder coat finish, masked and sprayed. Double panels fit around a 100mm square post.

Signs are built up from the bottom up with a top cap securely locking the panels in place.

information

Vinyl graphics or digitally printed vinyls applied to panels with a clear polyurethabe laquer providing high levels of durability.

plinth

Fabricated 316 Grade stainless steel plinth with a horizontal brushed finish.

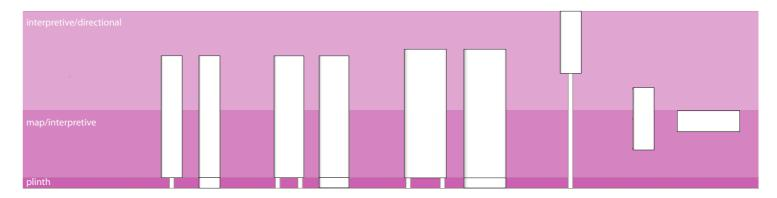
options

Due to the nature of sign construction the sign can be made to any height within manufacturing capabilities.

large post



family members



dimensions

H 2650mm x W 800mm X D 205mm

overview

Fabricated aluminium panels with polyester powder coat finish, masked and sprayed. Double panels fit around a 100mm square post.

Signs are built up from the bottom up with a top cap securely locking the panels in place.

information

Vinyl graphics or digitally printed vinyls applied to panels with a clear polyurethabe laquer providing high levels of durability.

options

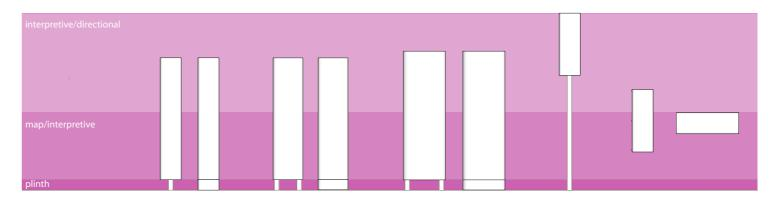
Due to the nature of sign construction the sign can be made to any height within manufacturing capabilities.

Refelective vinyl can be used if required.

large plinth



family members



dimensions

H 2650mm x W 800mm X D 205mm

overview

Fabricated aluminium panels with polyester powder coat finish, masked and sprayed. Double panels fit around a 100mm square post.

Signs are built up from the bottom up with a top cap securely locking the panels in place.

information

Vinyl graphics or digitally printed vinyls applied to panels with a clear polyurethabe laquer providing high levels of durability.

plinth

Fabricated 316 Grade stainless steel plinth with a horizontal brushed finish.


options

Due to the nature of sign construction the sign can be made to any height within manufacturing capabilities.





family members



dimensions

H 1210mm x W 400mm X D 205mm

overview

Fabricated aluminium panels with polyester powder coat finish, masked and sprayed. Double panels fit around a 100mm square post.

Signs are built up from the bottom up with a top cap securely locking the panels in place.

Statatory DfT panel can be pinned off the face of the sign if required to meet DfT requirements.

information

Vinyl graphics or digitally printed vinyls applied to panels with a clear polyurethabe laquer providing high levels of durability.

options


Due to the nature of sign construction the sign can be made to any height within manufacturing capabilities.

Refelective vinyl can be used if required.

wall horizontal



family members



dimensions

H 406mm x W 1210mm x D 66mm

panels

Fabricated aluminium panel with polyester powdercoat finish, masked and sprayed.

Descrete stainless steel security fixings secure panel on the bottom face of sign.

Cover panels are securely fitted to each side.

information

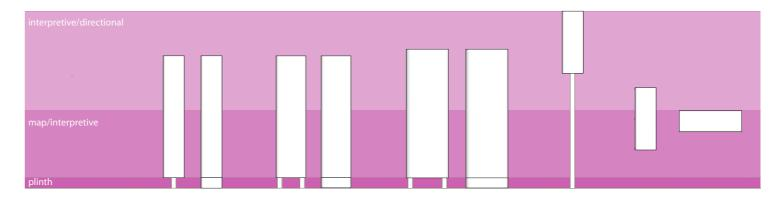
Vinyl graphics or digitally printed vinyls applied to panels with a clear polyurethabe laquer providing high levels of durability.

options

Range of different sign lengths available.



family members



dimensions

H 406mm x W 1210mm x D 66mm

panels

Fabricated aluminium panel with polyester powdercoat finish, masked and sprayed.

Descrete stainless steel security fixings secure panel on the bottom face of sign.

Cover panels are securely fitted to each side.

information

Vinyl graphics or digitally printed vinyls applied to panels with a clear polyurethabe laquer providing high levels of durability.

options

Range of different sign lengths available.

