
Creating Better Spaces


Landscape House, Premier Way, Lowfields Business Park, Elland HX5 9HT Tel: 03704 11 22 33 https://www.marshalls.co.uk/commercial

T: 01422 312000 F: 01422 312943 E: services.advisory@marshalls.co.uk

Myriad 200 x 200 x 80

Date Created: 07/02/19

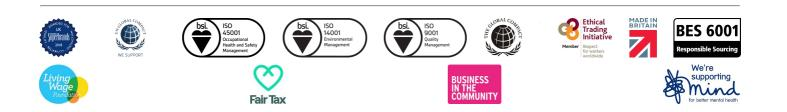




*Natural products are manufactured from aggregates sourced locally to the works and contain no pigmentation, therefore colour variation between products from different works is possible.

Available in a range of colours and sizes, the cost effective Myriad Combined Concrete paving collection provides scope for optimum creativity within any urban landscape project. Popular with designers and architects, it allows for mixing and matching the plan sizes and gauges to create eye-catching, original designs. Designers can tailor the Myriad collection to meet any project's needs – whether that means sticking to one size and colour pattern, or crafting a vibrant patchwork of paving.Myriad is now available in 5 colours, including the new Sunlight colourway and 6 plan sizes, including the new 400x400 plan size, making the range suitable for multi-functional spaces.

DESCRIPTION		
Appearance	Two part unit w integral spacer	vith textured surface and s
Manufacturing Process	Semi dry press	ed & vibrated concrete
Base Raw Material	Concrete	
Governing Manufacturing Standards		relevant to be established vith BS EN 1338 : 2003
CE Marking/DOP	https://www.ma	arshalls.co.uk/dop
NBS Specification	Q24 10 Q24 112 Q25 120 Q25 220	Q24 110 Q24 113 Q25 125 Q25 315



Landscape House, Premier Way, Lowfields Business Park, Elland HX5 9HT Tel: 03704 11 22 33 https://www.marshalls.co.uk/commercial

T: 01422 312000 F: 01422 312943 E: services.advisory@marshalls.co.uk

Myriad 200 x 200 x 80

PHYSICAL PROPERTIES		
Tolerances	Minimum (mm)	Maximum (mm)
Length	197	201
Width	197	201
Thickness	77	83
Work Dimensions (mm)	199 x 199 x 80	
Nominal Dimensions (mm)	200 × 200 × 80	
Tolerances on Work Dimensions (mm)	Length ±2mm, width ±2mm, thickness ±3mm	
Abrasion Resistance (mm)	≤ 23mm (Wide Wheel Abrasion Test)	
Durability (Freeze-thaw)	≤ 1.0 kg/m ² as a mean with no individual value > 1.5 kg/m ²	
Material Density	2300 kg/m³ (typically)	
Slip/Skid Resistance (polished)	Mean polished skid resistance value (PSRV) : > 45	
Slip/Skid Resistance (unpolished)	Mean unpolished skid resistance value (USRV) : > 45.	
Thermal Conductivity (K value)	Design data as defined to BS EN 13369 : 2013	
Tensile Splitting Strength	Characteristic tensile not less than 3.6 MP individual results sha MPa, nor have a failu 250N/mm of splitting	a. None of the all be less than 2.9 ure load less than

SPECIFICATION	
Approx unit weight (kg)	7.5
Emission of Asbestos	No content
External Fire Performance	Deemed to satisfy. See commission decision 2000/553/ECU
Reaction to fire	Class A1, see commission decision 2000/605/EC
SUSTAINABILITY	
Breeam	These units can achieve an "A" rated

Diccum	system when used in conjunction with the correct sub-base components
Carbon Footprint	34 kg CO2 m²

Date Created: 07/02/19

SITE WORKS		
Coverage		25 no per m²
SUPPLY		
Av. pack size (m²)	7.2
Units Per Pack	:	180
Av. pack weig	nt (kg)	1342
Packaging		All packs are shrinkwrapped onto pallets for fork off-load or crane off-load if necessary
FORTHER IN Cleaning & Maintenance	FORMATION Cleaning & maintenance details are available on request	
Efflorescence	Any product containing cement during its early life may exhibit a temporary white discolouration known as efflorescence. This is not a product fault and will gradually disappear with exposure to natural weathering and trafficking	
Weathering	It should be appreciated that with all products weathering and site conditions can cause shade variation to appear across the surface of individual units. This does not in any way affect the performance of the units and any such variation will diminish over a period of time as the product matures.	
Product Evolution	Marshalls reserve the right to amend the technical information as deemed necessary and in accordance with the relevant national and international standards without notice. The evolution of new product design is continuous and information is subject to change without notice. Customers should check with the supplier to ensure that they have the latest details	
Contact Us	For technical information on the design, specification and construction when utilising the product, contact the Technical Advisory Services Department on 0370 411 2233	

















Landscape House, Premier Way, Lowfields Business Park, Elland HX5 9HT Tel: 03704 11 22 33 https://www.marshalls.co.uk/commercial

T: 01422 312000 F: 01422 312943 E: services.advisory@marshalls.co.uk

Myriad 200 x 200 x 80

Date Created: 07/02/19

APPLICATION	
Suitability	For any given application, any resulting soiling (whether vehicular or pedestrian origin) will be more apparent on the lighter shades than any of the darker shades, so careful consideration should be given when selecting colour in relation to application. Therefore, consideration should be given to any possible additional maintenance requirements, to ensure a desirable and acceptable appearance is provided.
Loading Classification	Category 6 - 10 large goods vehicles per week (0.15 msa)

