steel



Cast Iron 168mm ø

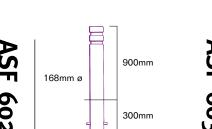
900mm

300mm

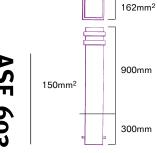




shown with reflective bands







Finish Primer finish or black polyester powder coating are standard.

RAL or BS colours available on request.

Highlights A second colour to embellish bollard available on request.

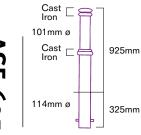
Mountings Root or Baseplate versions available on all bollards.

Removable All bollards available removable and lockable.

Night Red or White reflective Visibility band(s) can be applied.

Visibility

ASF 605



150mm

900mm

300mm

bollards

Functional, Durable, Excellent Impact Resistance, Eye catching.

ASF offer an extensive range of Steel Bollards which are designed to compliment the style and simplicity of many modern schemes as well as providing superb Traffic Control and Pedestrian Protection. They can be adapted to form chain or rail barriers, cycle stands, gate posts and to carry traffic signs.



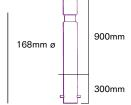


ASF 609

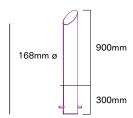


700mm 700mm 300mm

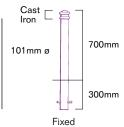
ASF 610



ASF 61:



ASF 609

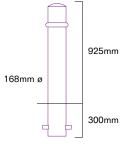


Fold-down

steel bollards

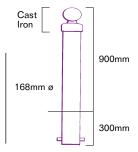


ASF 612





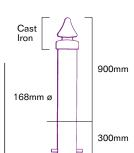
ASF 613



Alternative Tops

ASF 614





900mm

300mm

security bollards

Practical, Simple, Excellent Access Control, Long Lasting, Strong.

ASF offer two designs – ASF 650 and ASF 651 – which solve the problem of access control and yet leave the area unobstructed when required as they both close down below the ground.

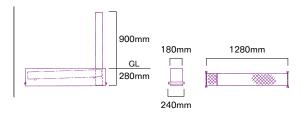
They are also suitable for Car Park Protection and defending Door and Shop Fronts.

The ASF 650 has the advantage of a shallow installation depth and can also be chain linked.



trough "fold down" bollard

ASF 650





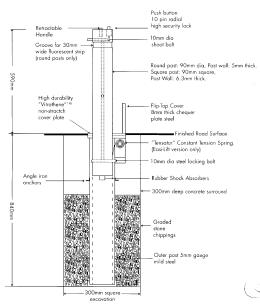




telescopic bollard



ASF 651



Finish Hot dip galvanised to BS BS729.1971. Can be polyester powder coated in

most RAL or BS colours. Also available in various other finishes.

Design Round or square section bollards available. The ASF 650 Type can be in

most of the ASF Steel Bollard range designs.

Night Visibility Red or White reflective band(s) can be applied.

Easi-Lift Easi-Lift mechanism is available on the ASF 651 model which reduces the

weight of post by 70% when lifting.