Uniclass L5367			
CI/SfB			
	(71.3)		

May 2013





Entrance Flooring Systems

C/S PEDISYSTEMS® ENTRANCE FLOORING SYSTEMS

Making an Entrance with C/S Pedisystems®

The entrance to your building has to be both aesthetically pleasing and highly functional. Selecting a suitable entrance mat to fit the form and function of the building is easy with C/S Pedisystems[®]. From the most luxurious and elemental statement entrance made by C/S Gridline™, to the more modest but very effective C/S Tetras™ Clean-off Carpet Tiles, there is a C/S entrance mat for every project and budget.







COMMERCIAL



RETAIL OUTLETS













COMPANY PROFILE

Construction Specialties operates through 22 offices worldwide, and has key manufacturing locations or Sales Offices in most European countries.

The UK Head Office, based in Buckinghamshire, is the sales and manufacturing hub for servicing markets across the UK, Ireland, Nordic and Baltic Countries, through a network of experienced and professional technical sales representatives.

Our product ranges include wall protection systems, entrance matting systems, specialist coatings for walls and floors, expansion joint covers, solar shading, cubicle curtain track, louvres and pressure relief systems.

These have been successfully installed in many of the world's most prestigious buildings, across a spectrum of business sectors including healthcare, transport, retail, leisure and commercial offices.

FEATURES AND BENEFITS

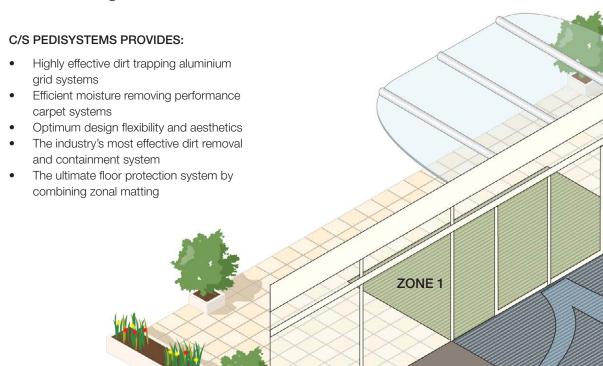
- Mat depths to suit matwells or surface mounting
- Bespoke shaping
- Easy to install
- Choice of rail finishes
- Exterior and interior tread options
- High rolling load capabilities
- Easy to clean and maintain
- Heel proof rail systems
- Legislation compliant
- Prolongs the life of interior floor finishes by reducing ingress of abrasive soil
- Superior scraping and drying action
- Reduces slip and trip incidents
- Durable and hard wearing
- Retains appearance with regular maintenance

CONTENTS

INTERCEMENTAL TO FE	UTDANIOE EL CODINIO	PAGES 4-5	
INTRODUCTION TO ENTRANCE FLOORING PRODUCT SELECTION GUIDE			
PRODUCT SELECTION	C/S PEDIGRID	6-7 8-9	
	C/S PEDILUXE	10-11	
	PEDILUXE		
	PEDILUXE GOLD		
	C/S PEDIMAT ULTRA	12-13	
	C/S PEDIMAT	14-15	
LE MAN	C/S GRIDLINE	16-17	
	GRIDLINE		
	GRIDLINE PLUS		
-	C/S HELIX	18-19	
	HELIX Z1		
	HELIX Z2		
	C/S TETRAS	20-21	
	COLOURS AND FINISHES	22-23	
ile ile	BESPOKE DESIGNS AND LOGOS	24-25	
	LEGISLATION AND SUSTAINABILITY	26	
	CLEANING AND MAINTENANCE	27	
	SITEWORK AND EDGING TRIMS	28-29	
	OUR SERVICE	30-31	

INTRODUCTION TO ENTRANCE FLOORING

Construction Specialties (UK) Ltd are founder members of the Entrance Flooring Systems Association (EFSA). Our product design puts the emphasis on an Entrance Flooring System, a zonal solution approach designed to protect interior floor coverings throughout the building, by efficient removal of dirt and moisture from feet and wheeled traffic. When one zonal area is specified in isolation it is often referred to as entrance matting or barrier matting.



ZONE 1

EXTERIOR ENTRANCE

Immediately outside the building

- Scrapes off dirt, mud and initial moisture before entering the building
- Choice of stainless steel, aluminium or PVC/NBR entrance matting systems
- 5 insert types
- Easy maintenance
- Excellent appearance retention

ZONE 2

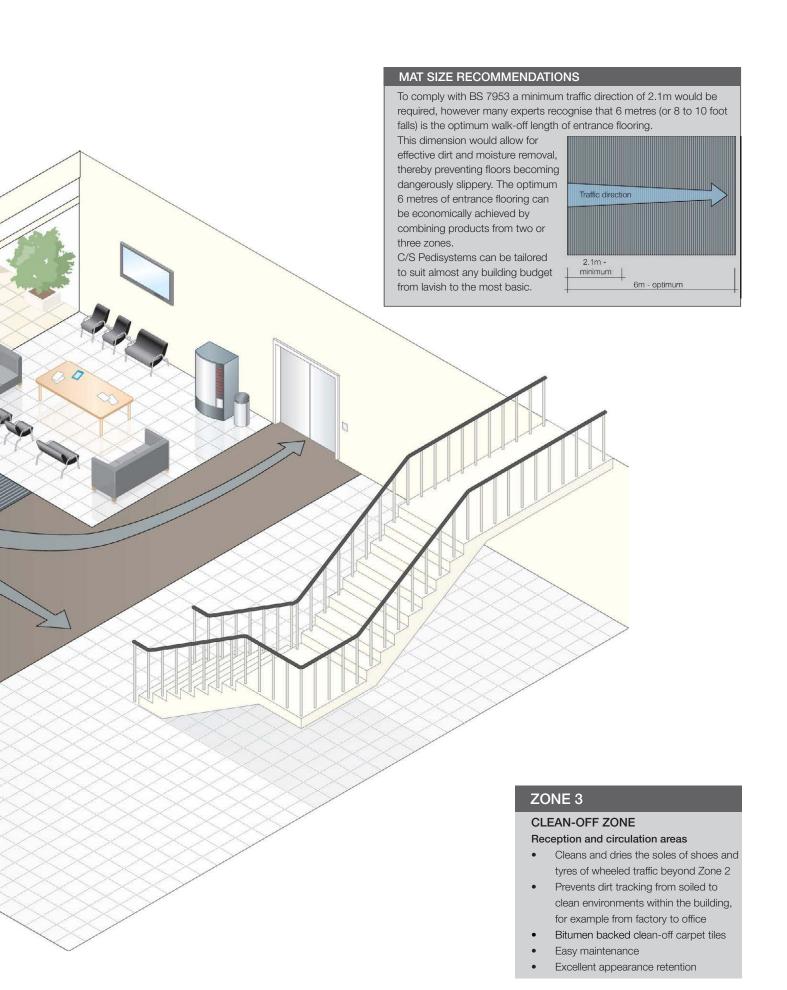
PRIMARY ENTRANCE

Immediately inside the building

 Removes and collects dirt immediately inside the building ZONE 2

ZONE 3

- Choice of stainless steel, aluminium or PVC/NBR entrance matting systems
- 6 insert types
- Easy maintenance
- Excellent appearance retention



PRODUCT SELECTION GUIDE

PRODUCT	PEDIGRID	PEDILUXE	PEDILUXE GOLD	PEDIMAT ULTRA	
	pages 8-9	pages 10-11	pages 10-11	pages 12-13	
INTERNAL MATWELL DEPTH	44mm	17mm	17mm	11mm	
ROLLING LOAD*	165kgs/wheel	500kgs**/wheel	350kgs/wheel	275kgs/wheel	
SURFACE ABSORPTION AREA	85%	80%	70%	80%	
DRYING PERFORMANCE	Very High	Very High	Very High	Very High	
SCRAPING PERFORMANCE	High	Very High	High	Very High	
RECOMMENDED ZONE(S)	1 and 2	1 and 2	1 and 2	1 and 2	
COST INDEX***	110	100	240	80	
SYSTEM	Aluminium Grid	Aluminium Hinged Rail	Brass/Aluminium Hinged Rail	Aluminium Hinged Rail	

^{*} CSI Test equipment using 50mm wide and 125mm diameter solid polyurethane wheel

^{**} Equivalent to a pallet truck with 2 tonne load

 $^{^{\}star\star\star}$ By giving Pediluxe a designation of 100, Pedigrid (110) would cost approximately 10% more

PEDIMAT	GRIDLINE	GRIDLINE PLUS	HELIX Z1	HELIX Z2	TETRAS
pages 14-15	pages 16-17	pages 16-17	pages 18-19	pages 18-19	pages 20-21
11mm	11 and 17mm	17mm	11mm	11mm	10mm
225kgs/wheel	250kgs/wheel	250kgs/wheel	250kgs/wheel	250kgs/wheel	N/A
65%	N/A	65%	N/A	55%	100%
High	Medium	High	Low	High	Very High
High	High	High	Medium	High	High
1 and 2	1	2	1	2	2 and 3
70	200	300	30	55	20
Aluminium Hinged Rail	Stainless Steel Grid	Stainless Steel Grid	PVC/NBR Interlocking Tile	PVC/NBR Interlocking Tile	Bitumen Backed Carpet Tile

C/S PEDIGRID®

Designed exclusively for recessed installations, C/S Pedigrid® is a system of removable grille sections that allows water, dirt, and snow to fall between the heel proof treads into a drainable 44mm deep well below. The advantage of a deep matwell is reduced cleaning and maintenance.

C/S Pedigrid[®] is purpose made to specific modular dimensions and shapes for your project. The system is especially suitable for new construction, where there will be high footfalls such as passenger termini, shopping centres and hospitals.

C/S PEDIGRID WITH CARPET INSERTS



PRODUCT FEATURES

- · Recess mounted
- Open construction and deep matwell for maximum dirt containment and less frequent removal for cleaning
- Purpose made to specific project requirements
- Field changeable inserts without the use of specialist tools for low lifecycle costs
- C/S Pedijet logo system option for interior grade carpet tread applications (see p25)
- Wide range of tread and colour options (see p22-23)

EXAMPLE SPECIFICATION (NBS)

N10 GENERAL FIXTURES/FURNISHINGS/EQUIPMENT 300 ENTRANCE MATTING

Manufacturer: Construction Specialties (UK) Limited,

1010 Westcott Venture Park, Westcott, Bucks HP18 0XB

Tel: +44 (0)1296 652800 Fax: +44 (0)1296 652888

Product reference: C/S Pedigrid 44mm deep, complete with 46mm frame for

recess mounting

Finish: Aluminium profiles: mill finish, aluminium frames: mill finish

Tread type: Interior grade carpet inserts

Tread colour: Espresso 0204

Matwell size: 3000mm wide x 3821mm in traffic direction

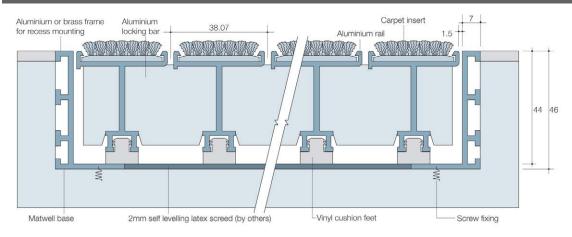
Mat size: To suit matwell

RAIL FINISH OPTIONS

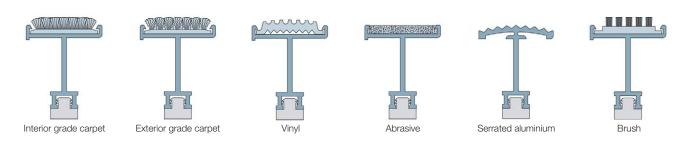
Mill finish as standard



SECTIONAL DETAIL

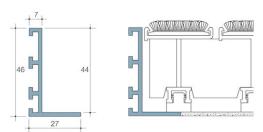


TREAD OPTIONS




FRAME OPTIONS

46MM FRAME FOR RECESS MOUNTING



Materials: Aluminium in mill finish or brass

46MM T-FRAME FOR DIVIDING LARGE SECTIONS OF MAT



Materials: Aluminium in mill finish

Note: Illustrations not to scale

C/S PEDILUXE®

C/S Pediluxe® is the most versatile of all the aluminium profile systems. It combines rugged construction with a luxury 'feel' underfoot and enough tread and colour options to satisfy the most demanding project requirements.

Its exceptional load bearing capability makes it especially suitable for high volume areas such as shopping centres, hospitals and passenger termini. At 17mm deep it fits directly into most existing matwells, facilitating quick and easy installation.

C/S Pediluxe Gold® is the brass rail version offering a simply stunning quality and appearance.

C/S PEDILUXE WITH CARPET INSERTS



PRODUCT FEATURES

- Recess or surface mounted options
- Rolls up for easy matwell cleaning
- Exceptional rolling load capabilities in excess of 500kgs/wheel (C/S Pediluxe Gold 350kgs/wheel)
- Closed spline option with deep channels allows in situ cleaning along with very high dirt containment
- Open spline option allows dirt to fall into the matwell, the mat can then be rolled up for matwell cleaning
- Field changeable inserts without the use of specialist tools for low lifecycle costs
- C/S Pedijet logo system option for interior grade carpet tread applications (see p25)
- Wide range of tread and colour options (see p22-23)

EXAMPLE SPECIFICATION (NBS)

N10 GENERAL FIXTURES/FURNISHINGS/EQUIPMENT 300 ENTRANCE MATTING

Manufacturer: Construction Specialties (UK) Limited,

1010 Westcott Venture Park, Westcott, Bucks HP18 0XB

Tel: +44 (0)1296 652800 Fax: +44 (0)1296 652888

Product reference: C/S Pediluxe 17mm deep, complete with 20mm frame for

recess mounting

Finish: Aluminium profiles: mill finish, aluminium frames: mill finish

Tread type: Interior grade carpet inserts

Tread colour: Castle Grey 0203
Spline: Closed, Black

Endfiller colour: Black

Matwell size: 2500mm wide x 4500mm in traffic direction

Mat size: To suit matwell

RAIL FINISH OPTIONS

Mill finish as standard

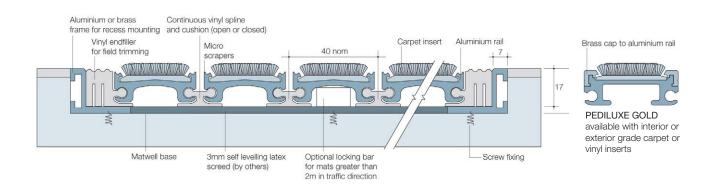
Clear anodised



Black anodised



SECTIONAL DETAIL



TREAD OPTIONS







Exterior grade carpet



Vinyl



Abrasive



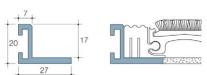
Serrated aluminium



Brush

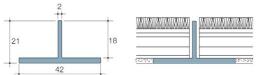
FRAME OPTIONS

20MM FRAME FOR RECESS MOUNTING



Materials: Aluminium in mill finish or black anodised or brass

21MM T-FRAME FOR DIVIDING LARGE SECTIONS OF MAT



Materials: Aluminium in mill finish or black anodised

17MM RAMPED FRAME FOR SURFACE MOUNTING

17MM TAPERED FRAME FOR RECESS MOUNTING



Materials: Aluminium in mill finish

Note: Illustrations not to scale

Materials: Aluminium in mill finish, black or clear anodised

C/S PEDIMAT® ULTRA

Pedimat[®] Ultra is elegant, slimline and economical, whilst also providing an increased absorption area and strength when compared with standard Pedimat. With its 11mm slim depth profile, as well as fitting in a standard matwell, it can also easily fit alongside floor tiles and carpets to produce a flush floor finish.

It is suitable for medium to high use areas such as busy offices, surgeries and schools.

C/S PEDIMAT ULTRA WITH CARPET INSERTS



PRODUCT FEATURES

- Recess or surface mounted options
- Rolls up for easy matwell cleaning
- 275kgs/wheel rolling load capability
- Closed spline option with deep channels allows in situ cleaning along with very high dirt containment
- Field changeable inserts without the use of specialist tools for low lifecycle costs
- C/S Pedijet logo system option for interior grade carpet tread applications (see p25)
- Wide range of tread and colour options (see p22-23)

EXAMPLE SPECIFICATION (NBS)

N10 GENERAL FIXTURES/FURNISHINGS/EQUIPMENT 300 ENTRANCE MATTING

Manufacturer: Construction Specialties (UK) Limited,

1010 Westcott Venture Park, Westcott, Bucks HP18 0XB

Tel: +44 (0)1296 652800 Fax: +44 (0)1296 652888 C/S Pedimat Ultra 11mm deep, complete with 13mm

frame for recess mounting

Finish: Aluminium profiles: mill finish, aluminium frames: mill finish

Tread type: Interior grade carpet inserts

Tread colour: Wrought Iron 0202


Endfiller/spline colour: Black

Product reference:

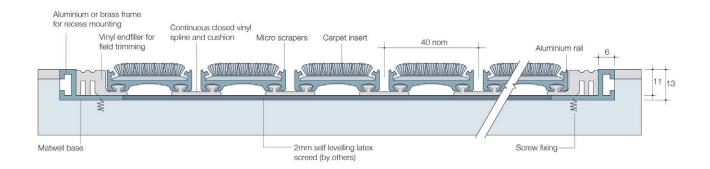
Matwell size: 4000mm wide x 5600mm in traffic direction

Mat size: To suit matwell

RAIL FINISH OPTIONS Mill finish as standard Clear anodised Black anodised



SECTIONAL DETAIL



TREAD OPTIONS











Interior grade carpet

Exterior grade carpet


Vinyl

Abrasive

Brush

FRAME OPTIONS

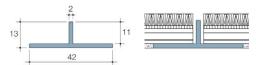
13MM FRAME FOR RECESS MOUNTING





Materials: Aluminium in mill finish, black, bronze or gold anodised, or brass

13MM T-FRAME FOR DIVIDING LARGE SECTIONS OF MAT



Materials: Aluminium in mill finish, black, bronze or gold anodised

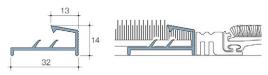
11MM RAMPED FRAME FOR SURFACE MOUNTING





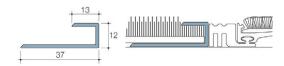
Materials: Aluminium in mill finish, black, bronze, gold or clear anodised

CARPET EDGE GRIP FOR ABUTTING CARPET FLOORING



Materials: Aluminium in mill finish, black, bronze or gold anodised

CARPET EDGE TRIM FOR ABUTTING CARPET FLOORING



Materials: Aluminium in mill finish, black, bronze or gold anodised

Note: Illustrations not to scale

C/S PEDIMAT®

Pedimat® is the perfect entrance matting solution for buildings in moderate use such as offices, shops, hotels, banks and building societies.

C/S Pedimat® can be recessed or surface mounted, either in a ramped frame or to butt level with a surrounding carpet. Carpet, vinyl or abrasive tread inserts can be specified individually or in combination to create a bespoke design.

C/S PEDIMAT WITH CARPET INSERTS



PRODUCT FEATURES

- Recess or surface mounted options
- Rolls up for easy matwell cleaning
- · Closed spline option allows in situ cleaning along with very high dirt containment
- Open spline option allows dirt to fall into the matwell, the mat can then be rolled up for matwell cleaning
- Field changeable inserts without the use of specialist tools for low lifecycle costs
- C/S Pedijet logo system option for interior grade carpet tread applications (see p25)
- Wide range of tread and colour options (see p22-23)

EXAMPLE SPECIFICATION (NBS)

N10 GENERAL FIXTURES/FURNISHINGS/EQUIPMENT 300 ENTRANCE MATTING

Construction Specialties (UK) Limited, Manufacturer:

> 1010 Westcott Venture Park, Westcott, Bucks HP18 0XB Tel: +44 (0)1296 652800 Fax: +44 (0)1296 652888

C/S Pedimat 11mm deep, complete with 13mm frame for Product reference:

recess mounting

Finish: Aluminium profiles: clear anodised, aluminium frames: mill

Interior grade carpet inserts Tread type:

Tread colour: Sandstone 0205 Spline: Closed, Black Endfiller colour: Black

Matwell size: 5000mm wide x 5600mm in traffic direction

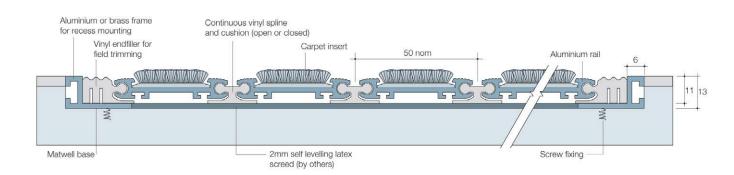
To suit matwell Mat size:

RAIL FINISH OPTIONS





SECTIONAL DETAIL




TREAD OPTIONS











Interior grade carpet

Exterior grade carpet


Vinyl

Abrasive

Brush

FRAME OPTIONS

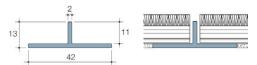
13MM FRAME FOR RECESS MOUNTING





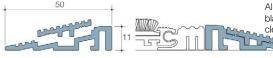
Materials: Aluminium in mill finish, black, bronze or gold anodised, or brass

13MM T-FRAME FOR DIVIDING LARGE SECTIONS OF MAT



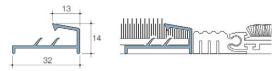
Materials: Aluminium in mill finish, black, bronze or gold anodised

11MM RAMPED FRAME FOR SURFACE MOUNTING



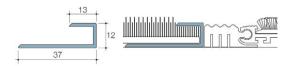
Materials: Aluminium in mill finish, black, bronze, gold or clear anodised

CARPET EDGE GRIP FOR ABUTTING CARPET FLOORING



Materials: Aluminium in mill finish, black, bronze or gold anodised

CARPET EDGE TRIM FOR ABUTTING CARPET FLOORING



Materials: Aluminium in mill finish, black, bronze or gold anodised

Note: Illustrations not to scale

C/S GRIDLINETM

C/S Gridline™ is available in two options:

Gridline[™] is constructed from hard wearing grade 304 stainless steel and provides years of durable service while maintaining its great aesthetic look. The wedge shaped scraper profile is highly effective at cleaning debris from shoes and wheeled traffic. C/S Gridline[™] is heel, wheelchair and walking aid friendly.

Gridline Plus[™] combines a larger version of the wedge scrapers used in the standard Gridline[™] with interior grade carpet inserts. This mat offers exceptional moisture and dirt removal/containment, with the elegance and durability of stainless steel.

C/S GRIDLINE AND GRIDLINE PLUS **GRIDLINE** 17MM DEPTH **GRIDLINE** 11MM DEPTH (shown with optional black finish to underside) **GRIDLINE PLUS** 17MM DEPTH

PRODUCT FEATURES

GRIDLINE

- Recess or surface mounted options
- Profile depths 11mm or 17mm
- 250kgs/wheel rolling load capability
- Good moisture and dirt removal/ containment
- Brush satin finish and acid cleaned as standard
- Optional black underside available for aesthetic enhancement

GRIDLINE PLUS

- Recess or surface mounted options
- Profile depth 17mm
- 250kgs/wheel rolling load capability
- Excellent moisture and dirt removal/ containment
- Utilises interior grade carpet inserts (see p23 for colour options)
- Field changeable inserts without the use of specialist tools for low lifecycle costs
- C/S Pedijet logo option for interior grade carpet applications (see p25)
- Brush satin finish and acid cleaned as standard

EXAMPLE SPECIFICATION

N10 GENERAL FIXTURES/FURNISHINGS/ EQUIPMENT 300 ENTRANCE MATTING

Manufacturer: Construction Specialties (UK)

Limited, 1010 Westcott Venture Park, Westcott, Bucks HP18 0XB Tel: +44 (0)1296 652800

Fax: +44 (0)1296 652888

Product C/S Gridline 17mm deep stainless reference: steel system, complete with 20mm

aluminium frame for recess

mounting

Finish: Stainless steel: brush satin,

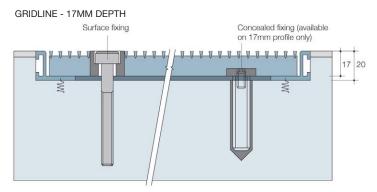
aluminium frames: mill finish 3500mm wide x 3500mm in

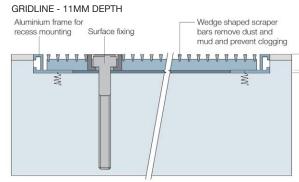
size: traffic direction Mat size: To suit matwell

Matwell



TYPICAL SECTIONAL DETAILS





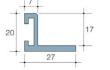
GRIDLINE PLUS - 17MM DEPTH

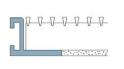
Carpet inserts provide optimum removal of dust and moisture

FRAME OPTIONS

ALUMINIUM

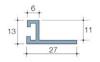
20MM FRAME FOR RECESS MOUNTING





Materials: Aluminium in mill finish or black anodised

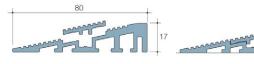
13MM FRAME FOR RECESS MOUNTING





Materials: Aluminium in mill finish or black anodised

17MM RAMPED FRAME FOR SURFACE MOUNTING



Materials: Aluminium in mill finish, black or clear anodised

11MM RAMPED FRAME FOR SURFACE MOUNTING



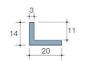
Materials: Aluminium in mill finish, black or clear anodised

20MM S/STEEL FRAME FOR RECESS MOUNTING





14MM S/STEEL FRAME FOR RECESS MOUNTING





Note: Illustrations not to scale

C/S HELIXTM

C/S Helix™ is available in two design options:

Helix Z1 is a 100% rubber/vinyl tile, which will scrape off dirt, mud and initial moisture.

Helix Z2 incorporates carpet strips into the tile, which will absorb dirt and moisture immediately inside the building.

Helix[™] is designed to collect maximum dirt and water and, when used in combination with C/S Tetras[™] Clean-Off Carpet Tiles, can collect up to 98% of dirt.

C/S HELIX Z1 AND HELIX Z2





EXAMPLE SPECIFICATION (NBS)

N10 GENERAL FIXTURES/FURNISHINGS/EQUIPMENT 300 ENTRANCE MATTING

Manufacturer: Construction Specialties (UK) Ltd,

1010 Westcott Venture Park, Westcott, Bucks HP18 0XB

Tel: +44 (0)1296 652800 Fax: +44 (0)1296 652888

Product reference: C/S Helix Z2 11mm deep, complete with 13mm frame for

recess mounting

Tile colour: Black

Tread type: Interior grade carpet insert
Tread colour: Wrought Iron 0202

Matwell size: 4500mm wide x 6000mm in traffic direction

Mat size: To suit matwell


PRODUCT FEATURES

HELIX Z1 AND HELIX Z2

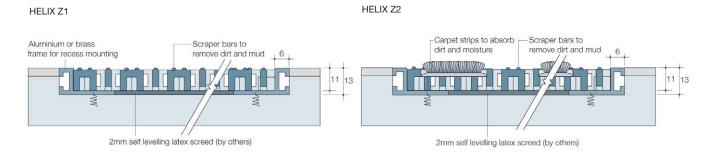
- 305mm x 229mm interlocking tiles
- Recess or surface mounted options
- Tested to withstand 250kgs/wheel rolling load – twice that of similar products
- Tiles are made from recyclable UV resistant PVC/NBR compound which is dimensionally stable and will not shrink or gap
- Hidden interlocking connectors provide a seamless appearance
- · Rolls up for easy matwell cleaning
- Tile format with snap lock connectors for easy installation and replacement
- Easy to cut tiles for irregular shaped installations
- Integral surface abraders provide excellent scraping action and a multi-directional walking surface
- Resistant to bacterial growth and most common chemicals

HELIX Z2 ONLY

- Excellent moisture and dirt removal/ containment in conjunction with interior grade textile
- Carpet inserts welded to the tile for permanent fixing
- Four standard interior grade carpet insert colours, non-standard colours available (see p23)



SECTIONAL DETAILS



TILE COLOUR OPTIONS



STANDARD CARPET INSERT COLOURS*




Espresso - 0204

Indigo - 7312

* Interior grade carpet inserts

13MM FRAME FOR RECESS MOUNTING



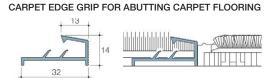
FRAME OPTIONS

Brown



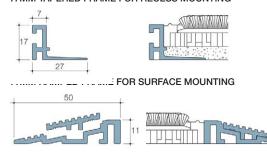
Materials: Aluminium in mill finish, black, bronze or gold anodised, or brass

Materials:



Materials: Aluminium in mill finish, black, bronze or gold anodised

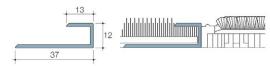
17MM TAPERED FRAME FOR RECESS MOUNTING



Aluminium in mill finish

Materials: Aluminium in mill finish, black, bronze, gold or clear anodised

CARPET EDGE TRIM FOR ABUTTING CARPET FLOORING



Materials: Aluminium in mill finish, black, bronze or gold anodised

C/S TETRASTM

C/S Tetras[™] Clean-off Carpet Tiles are the latest development from C/S Pedisystems. They are the ideal solution for removing moisture and dirt at the entrance, which will then protect floor coverings beyond the matwell.

Tiles can be used on their own in the building entrance or in combination with a C/S aluminium entrance matting product to extend the drying/clean-off zone.

C/S TETRAS



PRODUCT FEATURES

- 500 x 500mm tile with hard wearing bitumen backing
- Suitable for recess or surface mounting
- Extremely efficient at removing and holding moisture and dirt
- Excellent wash and light fastness characteristics
- Built-in anti-static resistance
- Open yarn construction aids easy cleaning
- Available in four colour options
- Can be installed as Broadloom or Chequerboard effect
- Easy to install
- Minimum waste from installation

EXAMPLE SPECIFICATION (NBS)

N10 GENERAL FIXTURES/FURNISHINGS/EQUIPMENT 300 ENTRANCE MATTING

Manufacturer: Construction Specialties (UK) Limited,

1010 Westcott Venture Park, Westcott, Bucks HP18 0XB

Tel: +44 (0)1296 652800 Fax: +44 (0)1296 652888 C/S Tetras Clean-off Carpet Tiles, complete with 13mm

frame for recess mounting

Carpet colour: Obsidian Z3709

Product reference:

Matwell size: 5000mm wide x 6000mm in traffic direction

Mat size: To suit matwell

CARPET COLOURS





SECTIONAL DETAILS

Adhesive 6 10 13

Aluminium or brass frame for recess mounting

SURFACE MOUNTED OPTION Adhesive 40

Ramped vinyl trim

TECHNICAL INFORMATION

Tile Size: 500 x 500mm Yarn Type: 100% Nylon Polyamide Pile Construction: Air entangled mono & multifilaments Primary Backing: Polyester/Nylon Polyamide Secondary Backing: Bitumen Pile Weight: 1200g/m² Pile Height (ISO 1766:1986)(2005) 6mm Total Height (ISO 1765:1986) 10mm Total Weight (ISO 1766:8543:1986)(1998) 5kgs/m² Technical Class DS Slip Resistance (EN 13893:2002)

Wear Lisson Tretrad

Latex screed

EN 1963:TEST A:2007 EN 1307:2008

Hexapod ISO 10361:Method B:2000 (4,000revs) 4 ISO 10361:Method B:2000 (12,000revs) 3.5

Comfort

Electical Resistance (ISO 10965:1998)(2005) 1.4x10¹¹ OHMS Anti-static (ISO 6356:2000)(2005) ≤0.2kV

Fire resistance

Floor finish

Radiant Panel Test

(ANSI/ASTM E 648 97/NFPA 253 1995)

Hot Metal Nut Test

(BS 4790:1987:1996)

(ISO 11925-2:2002)

(ISO 9239-1:2002)

(ISO 9239-1:2002)

(ISO 13501-1)

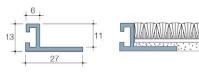
Class B_{FL-S}1

Colour Fastness

Light (ISO 105-B02:1999 Method 2) >6 Weathering (ISO 105-B04:1997 Method 2) >7 5 Rubbing (ISO 105-X12:2002) Organic Solvents (ISO 105-D02:1996) 5 5 Water (ISO 105-E01:1996) 5 Chlorinated Water (ISO 105-E03:2010) Inorganic Salt Water (BS 1006:UK-TI:1990) 5 5 Shampoo (BS 1006:UK-TB:1991) Bleach (CAMRASO E6-2:2002)

FRAME OPTIONS


13MM FRAME FOR RECESS MOUNTING



Materials: Aluminium in mill finish, black, bronze or gold anodised, or brass

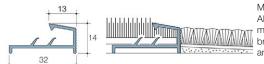
Class 33 Heavy Contract

RAMPED VINYL TRIM FOR SURFACE MOUNTING



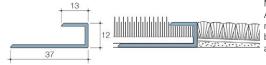
Note: Illustrations not to scale

CARPET EDGE GRIP FOR ABUTTING CARPET FLOORING



Materials:
Aluminium in
mill finish, black,
bronze or gold
anodised

CARPET EDGE TRIM FOR ABUTTING CARPET FLOORING




Materials:
Aluminium in mill finish, black, bronze or gold anodised

COLOURS AND FINISHES

RAIL AND FRAME FINISHES











All aluminium profiles can be custom anodised subject to minimum quantities

Fire rating:

Radiant Panel Test (ANSI/ASTM E 648 00/NFPA 253 1995) - Class 1 Hot Metal Nut Test (BS 4790:1987 (1996)) - Low radius of char

VINYL TREAD INSERTS, ENDFILLERS AND SPLINES













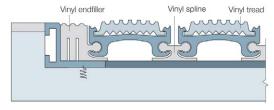
Silver Grey (spline only)

Gunmetal Grey

Navy Blue

Burgundy


Black



Radiant Panel Test (ANSI/ASTM E 648 00/NFPA 253 1995) - Class 1 Hot Metal Nut Test (BS 4790:1987 (1996)) - Low radius of char

ABRASIVE TREAD INSERTS*














BRUSH TREAD INSERT



Black Brush tread

Can be nominally matched to RAL colours subject to extended lead times

Radiant Panel Test (ANSI/ASTM E 648 00/NFPA 253 1995) - Class 1 Hot Metal Nut Test (BS 4790:1987 (1996)) - Low radius of char

EXTERIOR GRADE CARPET TREAD INSERTS - ZONE 1







Platinum - CS1141X

Bark - CS1130X

Fire rating:

Hot Metal Nut Test (BS 4790:1987:1996) - Low radius of char

INTERIOR GRADE CARPET TREAD INSERTS - ZONE 2













Wrought Iron - 0202







Indigo - 7312





Castle Grey - 0203

Radiant Panel Test (ANSI/ASTM E 648 00/NFPA 253 1995) - Class 1 Hot Metal Nut Test (BS 4790:1987:1996) - Low radius of char

Sandstone - 0205

TETRAS CLEAN-OFF CARPET TILE COLOURS - ZONE 2 AND 3









Obsidian - Z3709

Moonstone - Z3710

Smokey Quartz - Z3711

Sapphire - Z3712

Fire rating:

Radiant Panel Test (ANSI/ASTM E 648 97/NFPA 253 1995) - Class 1 Hot Metal Nut Test (BS 4790:1987:1996) - Low radius of char

Note: Every attempt has been made to ensure that all colours shown are accurate within the limitations of the printing process. Samples of colours are available upon request. T: +44 (0)1296 652800 E: info@c-sgroup.co.uk

5 YEAR GUARANTEE


All C/S Pedisystems carpets carry a 5 year wear guarantee*




*Subject to terms and conditions

DESIGN OPTIONS

The C/S Pedisystems® range allows for creating bespoke styles for your entrance mat.



ALL SHAPES AND SIZES CAN BE CREATED WITH OUR FRAMES



RADIUS RAILS

INTERSPERSE SMALLER
MATWELL STRIPS WITH THE
SURROUNDING FLOOR FINISHES

MIX AND MATCH TREAD STYLES AND COLOURS

CREATE CHEQUERBOARDS FOR MULTI-DIRECTIONAL ENTRY PATTERNS

The possibilities are endless...

PEDIJETTM LOGOS

Branding is the principle method by which a business communicates with its customers. On entering a building, the first thing to catch most visitors' eyes is the entrance flooring, and for many businesses, the idea of including branding in this area is something they have practised for years.

In recent years there have been huge advances in the production process of entrance flooring system logos. The latest technology provides a printing method combining the benefits of both design precision and product performance - key elements when choosing a customised entrance flooring system.

C/S Pedijet™ is an inkjet system that is able to produce near photo-quality images on top quality carpet for the first time. Fine definition can be achieved using lines as thin as 5mm.

The system uses virgin carpet which allows the ink to penetrate all the way through the fibres, producing a logo that will last as long as the carpet itself.



LEGISLATION

BS 7953:1999 - ENTRANCE FLOORING SYSTEMS -SELECTION INSTALLATION AND MAINTENANCE

4. Functions

- ...The function of the entrance flooring system is to:
- ✓ reduce the incidence of slipping accidents by reducing the
 amount of soil and moisture tracked onto hard and resilient floors
- ✓ prolong the life of interior floors by reducing the ingress of abrasive soil
- \checkmark reduce cleaning requirements of internal floors by reducing the ingress of soil into the interior floors/floor coverings

To fulfil these functions an entrance flooring system should have the following qualities:

- ✓ removal and retention of soil
- ✓ ease of cleaning and maintenance
- ✓ retention of physical characteristics

5. Materials

5.1 General

...The entrance flooring system should scrape, wipe and retain, making contact with both feet of people entering the building and, in the case of wheeled traffic, with the circumference of the wheels... This applies to all situations, internal or external, where people move from a soiled to a clean environment e.g. from a kitchen to a dining room or from a factory to an office.

6. Design considerations

6.1 Ease of access

...An entrance flooring system should not introduce any features which make access more difficult. Consideration should be given to users of wheelchairs, sticks or crutches. The system should be designed without abrupt changes in level which could result in tripping accidents or impede wheeled traffic.

6.2 Effective length

The objective with any entrance flooring system is to achieve the maximum number of footfalls within the space available... In any case consideration should be given to such factors as external and internal conditions, traffic levels, size of entrance, use of building and type of internal floor coverings.

BS 8300:2009+A1:2010 - DESIGN OF BUILDINGS AND THEIR APPROACHES TO MEET THE NEEDS OF DISABLED PEOPLE. CODE OF PRACTICE.

7.1.1 Entrance flooring system

At entrances to commercial buildings and buildings used by the general public, an entrance flooring system to remove water and debris from the soles of shoes and wheelchair wheels should be provided...

7.1.2 Reception area

...The approach from the entrance to the reception point should be direct, free from obstructions, have a firm, slip-resistant surface and allow easy manoeuvre of a wheelchair...

9.1.3 Floor surfaces

...The ingress of soil and surface moisture to buildings, or their transfer between adjacent internal areas, should be reduced to the lowest practicable level, e.g. through the use of appropriate entrance flooring systems, conforming to BS 7953.

Any matting should either have its surface level with the adjacent floor finish or, if surface laid, be of a type that has a rubber backing and chamfered edges. If, in exceptional circumstances other types of surface laid mats are used, they should be securely fixed to the floor at their edges and at any joints, to avoid the risk of tripping or slipping.

...Deep pile carpets and coir matting on the surface of the floor or within a mat well should not be used.

Permission to reproduce extracts from British Standards is granted by BSI under Licence No 2009ET0023. British Standards can be obtained in PDF or hard copy formats from the BSI online shop: www.bsigroup.com/Shop or by contacting BSI Customer Services for hard copies only:
Tel: +44 (0)20 8996 9001, Email: cservices@bsigroup.com



SUSTAINABILITY

At C/S we recognise our responsibility to current and future generations for our role in the preservation and improvement of our global environment. We are therefore committed to creating products that lower the environmental impact on the buildigns of which they become a part.

C/S Pedisystems Entrance Flooring Systems are designed to keep dirt and particulates out of buildings, improving indoor air quality and eliminating the use of harmful cleaning agents.

In USGBC LEED IEQ Credit 5, the architect/designer is encouraged to specify permanent entryway systems (grilles, gates, etc.) at least 10ft. in length to capture dirt, water and other particulates at all high volume entryways.

CLEANING AND MAINTENANCE

DAILY MAINTENANCE

Vacuum daily with a powerful suction machine fitted with rotating head brushes. The brushes will agitate the pile, loosening the soiling which is then removed by the suction action.

Vinyl, abrasive and serrated inserts can be enhanced by regularly cleaning with a damp mop and a low foaming detergent.

CHEWING GUM REMOVAL

- Textile Freeze the gum with a freezer spray, shatter the gum with a hammer and agitate with a scraper, then vacuum up the fragments. This should be done on a daily basis, chewing gum left longer may require more than one treatment.
- Vinyl, abrasive and serrated aluminium Freeze the gum with freezer spray and carefully scrape or chip off the frozen gum, taking care not to damage the inserts.

STAIN REMOVAL

CATEGORY ONE

Caramel, Honey, Jam; Soft Drinks, Fruit Juice; Gravy; Ketchup; Liquors; Cocoa; Salad Dressing

Use PROCHEM* Neutral Spot Remover

CATEGORY TWO

Berries; Blood; Coffee & Tea; Cream, Milk & Ice Cream; Eggs; Fats; Grass Stains; Pet Food;

Use PROCHEM* Blood and

Protein Remover

CATEGORY THREE

Adhesives; Asphalt & Tar; Oil & Grease; Lipstick; Butter, Food Oils & Lard; Crayon; Chewing Gum; Oily Cosmetics; Ointments

Use PROCHEM* Grease, Gum and Tar Remover

CATEGORY FOUR

Urine, Faeces; Hair Oils; Coffee & Tea; Beer; Fresh Latex Paint; Mayonnaise; Tannin; Chocolate

Use PROCHEM* Urine Spotter Remover

*PROCHEM is the registered trade name of PROCHEM Europe Ltd (Tel 020 8794 1515)

PERIODIC MAINTENANCE

If the matting has open splines or is a Pedigrid, dirt will fall through the slots in the mat to the matwell and these mats will need to be lifted periodically and the matwell cleaned out. The frequency with which this will need to be carried out will depend on the volume of traffic, but as a general rule the mats should be lifted weekly in heavy traffic areas.

If the matwell is overdue for cleaning the mat may start to lift at the edges and there may be an audible "crunch" underfoot.

In high traffic areas the matting should be deep cleaned four to six times a year with more of the cleans undertaken in the winter months. Deep cleaning can be carried out using a water spray extraction method whereby water is sprayed into the carpet pile, agitated and then extracted along with the soil or by a dry cleaning method whereby a dry cleaning compound is brushed into the pile where it binds to the soil and is vacuumed out.

- Water temperatures should not exceed 60°C.
- · Detergents should be used sparingly.
- Only use chemicals suitable for cleaning carpets.
- Strictly follow manufacturer's instructions.

DEEP CLEAN SPECIFICATION

- 1) Cylinder power brush.
- 5) Hot water rinse.
- 2) Dry suction clean.
- 6) Post-spot treatment.
- 3) Pre-spot treatment.
- 7) Post dry groom.
- 4) Hot water extraction with detergent.

Inspect matwell regularly to ensure that the base is sound and level, any cracks or unevenness should be rectified immediately, failure to do so could lead to damage or premature wear.

DAMAGE REPAIR

If carpet or vinyl tread infills become worn or a change of colour scheme is required, the individual inserts can be replaced. In the unlikely event of rails being damaged they can also be replaced, thus saving the cost of total replacement.

BS 7953 has a similar requirement, a minimum traffic direction of 2.1m is required in order to comply. Compliance results in improved air quality, reduced maintenance costs and safer floor surfaces that will look beautiful longer.

C/S Pedisystems products may be able to contribute to the following LEED credits and BREEAM points:

LEED CREDITS

MR Credit 4 - Recycled Content

MR Credit 6 - Rapidly Renewable Materials

EQ Credit 4.4 - Low Emitting Materials (Composite Wood)

IEQ Credit 5 - Pollutant Source Control

BREEAM POINTS

HEA02 - Indoor Air Quality

MAT01 - Lifecycle Impacts

MAT05 - Designing for Robustness

For further information refer to C/S Environmental brochure.

Please note: In the UK BREEAM assessment for flooring, entrance matting is currently excluded from the assessment.



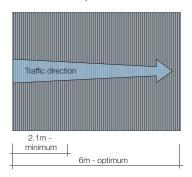
SITEWORK

DESIGN

All C/S entrance flooring systems can be used as single mats/grids, or in multiples for larger installations. Where multiple sections are necessary, an aluminium T-frame is used between sections. In any large entrance area mat sections should butt together away from central walkways, where traffic is heaviest.

Door positions and general flow of pedestrian traffic should be clearly indicated on plans, so that mats can be correctly manufactured and installed to gain optimum economy, appearance and wear

It is advisable to allow sufficient mat traffic direction to remove all grit, dirt and water that could be expected at the entrance.



To comply with BS 7953 a minimum traffic direction of 2.1m would be required, however many experts recognise that 6 metres (or 8 to 10 foot falls) is the optimum walk-off length of entrance matting, which would allow for effective dirt and moisture removal, thereby preventing floors becoming dangerously slippery.

Please note C/S Pedigrid is a fixed modular system. The internal matwell dimension in traffic direction must be a multiple of the modular size (38.07mm).

IRREGULAR-SHAPED MATS

A dimensionally stable template is required for the manufacture of irregular-shaped aluminium or stainless steel based entrance mats (hardboard or plywood templates are ideal).

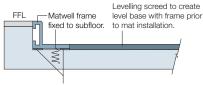
SUB-FLOOR PREPARATION

RECESSED INSTALLATIONS

Correct matwell preparation is critical to the successful installation of entrance mats.

The matwell depth should be prepared to suit the depth of the frame selected for installation with a particular entrance matting model. It should take into account that the top of the frame should be installed flush with the intended finished floor level.

The frame should be secured in the matwell first. Packing beneath the frame may be necessary in places where the matwell's depth exceeds that of the frame. A levelling screed should then be applied to the base of the matwell to bring it level with the frame flanges.



Shims inserted between underside of frame and matwell base to ensure top of frame is level with Finished Floor Level (FFL)

Ensure that the achieved finish is level by checking with a straight edge. A departure greater than 2mm from the bottom of a 3 metre straight edge may compromise the performance of the entrance mat.

The screed should be fully cured and hardened before proceeding with the installation of the entrance mat.

TETRAS CLEAN-OFF CARPET TILE INSTALLATION – PREPARATION OF SUB-FLOOR

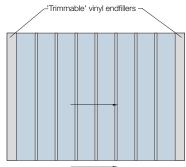
The sub-floor should be level, clean, dry and free from grease, dirt and other contaminants that would affect adhesion. If the floor is uneven a self-levelling latex skim should be applied. If the floor is dusty or absorbent it should be primed in accordance with the adhesive manufacturer's instructions.

INSTALLATION

Full installation instructions will be supplied with our products. They can also be downloaded from our website www.c-sgroup.co.uk or requested on +44 (0)1296 652800. The following are general guidelines only:

Some Pedisystems models (Pediluxe, Pediluxe Gold, Pedimat and Pedimat Ultra) are supplied with vinyl endfiller for field trimming. These mats may appear oversize until the endfiller has been trimmed.

Lay mat into prepared matwell and roll out. The natural slack between rails should be closed by condensing the rails towards the trimmed end. Work your way along the mat rails until you reach the opposite side. Carefully trim the remaining vinyl endfiller after ensuring all slack has been taken up.



Compress mat towards the endfiller to remove any slack **before** trimming endfiller at other end of mat

Ensure that there is door clearance for any door movement (this is particularly relevant for surface mounted applications).

RAMPS & SLOPES

All Pedisystems products can be installed to single plain slopes or ramps. This may require mechanical fixing methods to be used.

EDGING TRIM OPTIONS

PROFILE	TYPICAL USAGE	DESCRIPTION	PRODUCT(S)	MATERIAL(S)	STANDARD FINISHES/ COLOURS***
3 + 17 + + 17	TESTISE	Recess Mounted Frame Capping Section (single)	PedigridPediluxePedimat UltraPedimatHelix Z1/2Tetras	• Aluminium	MillBlack anodisedBronze anodisedGold anodised
3 + 24		Recess Mounted Frame Capping Section (double)	PedigridPediluxePedimat UltraPedimatHelix Z1/2Tetras	• Aluminium	MillBlack anodisedBronze anodisedGold anodised
7		Flexible PVC Edging Trim and Aluminium Channel	 Pedigrid† Pediluxe† Pedimat Ultra Pedimat Helix Z1/2 Tetras 	PVC/Aluminium	Black*** (PVC)Mill (Aluminium)
2 34		uPVC Divider and Aluminium Channel	 Pedigrid† Pediluxe† Pedimat Ultra Pedimat 	• uPVC/ Aluminium	Black (uPVC)Grey*** (uPVC)Mill (Aluminium)
2 34		Brass Edging Trim and uPVC Channel*	 Pedigrid† Pediluxe† Pedimat Ultra Pedimat Helix Z1/2 Tetras 	• Brass/uPVC	Mill (Brass) Grey (uPVC)
6 + 20		Pediluxe Spacer for use with all edging trims	• Pediluxe	• Aluminium	• Mill
34		Pedigrid Spacer for use with all edging trims	• Pedigrid	• Aluminium	• Mill

- * Available separately
- ** All aluminium profiles can be custom anodised subject to minimum quantities
- *** Other colours subject to minimum quantities
- [†] With appropriate spacer

Note: Illustrations not to scale

OUR SERVICE



C/S TECHNICAL SUPPORT

We look forward to assisting you with any queries which you may have and ensuring that you have made the right selection for your project. Call us on +44 (0)1296 652800 to speak with our Customer Service Team, Technical Team or Area Representatives.

C/S SPECIFICATION SUPPORT

NBS specification clauses are available on request, contact us for specification assistance.



NBS Specification Clauses for C/S products are also available on NBS Plus.

SAMPLES SERVICE

Please contact our Customer Service Team on +44 (0)1296 652800 for samples of entrance matting systems and colour swatches.



INSTALLATION SERVICE

C/S offer a complete installation package through our sister company Conspec Contracts Limited. They provide full site surveys, implement installation programmes and advise upon suitability of material.

Conspec's experienced installation teams are CSCS accredited.

For further information on C/S installation service please contact our Customer Service Team or visit our website: www.c-sgroup.co.uk













WARRANTY POLICY

Construction Specialties (UK) Ltd. (the Company) warrants to its purchasers that their Pedisystems products sold will be free from any defects in materials or workmanship and will meet the design criteria noted in our brochures when properly installed and maintained. If, in the sole opinion of the Company, a product covered by this warranty is defective, the Company will replace or repair it free of any charge. This warranty shall extend for a period of five years following the date of shipment by the Company. This is in lieu of all other warranties expressed or implied, and is the sole warranty extended by the Company. The liability of the Company under this warranty is limited to repair or replacement, and does not include any responsibility for consequential or other damage of any nature.

Disclaimer

The company reserves the right to make design changes for the purpose of product improvement, or to withdraw any design without notice.

RECENT PROJECTS

The Mall - various locations

Royal Albert Hall - London

Manchester Metropolitan University - Manchester

William Hill - various locations

Farmfoods - various locations

Metro Centre - Gateshead

thecentre:mk - Milton Keynes

ExCeL - London

John Radcliffe Hospital - Oxford

Walsall Manor PFI Hospital - Walsall

Manchester PFI Hospital - Manchester

Royal London Hospital - London

Radisson Edwardian Hotel - London

Marriott Hotel - Lingfield

Sheraton Hotel - Heathrow

Railway Station - Chester

Tower 42 - London

Evelyn Grace Academy - London

University of Liverpool - Liverpool

Meadowhall Shopping Centre - Sheffield

White Rose Shopping Centre - Leeds

The Rock Shopping Centre - Bury

Roadchef - Stafford South

Virgin Active - Romford

Lee House - Manchester

Holborn Viaduct - London

Aviator Park - Addlestone

Queen Elizabeth's School - Wimborne Minster

Croydon Civic Centre - London

Canary Wharf (various) - London

Press Association - London

The Co-operative Group Head Office - Manchester

CrownGate Shopping Centre - Worcester



C/S PRODUCT RANGE



C/S Wallglaze® Specialist Coatings

C/S Pedisystems® Entrance Flooring Systems

C/S Allway® Expansion Joint Covers

C/S Supertrak® Cubicle Curtain Track

C/S Solarmotion® and Airfoil® Solar Shading

C/S Explovent® Explosion Venting Systems

C/S Louvres



for more information visit our website www.c-sgroup.co.uk









Construction Specialties (UK) Limited

1010 Westcott Venture Park, Westcott Aylesbury, Buckinghamshire HP18 0XB

Tel: +44 (0)1296 652800 Fax: +44 (0)1296 652888

Email: info@c-sgroup.co.uk





www.c-sgroup.co.uk http://info.c-sgroup.co.uk





C/S WORLDWIDE OPERATIONS:

• UK (also servicing: Republic of Ireland, Malta, Nordic and Baltic Countries)

France

Germany

- Italy Spain
- India
- Poland USA
- Malaysia

Singapore

- Canada
- China Thailand
- Australia
- U.A.E.