


AB Industrial Air Curtains

.....







AB Series Industrial Air Curtains

AB industrial air curtains provide a barrier of high velocity air that helps block incoming winds and stops warm air escaping. They achieve this by delivering a powerful barrier of heated air across the entire width of the doorway. Units can be easily fitted within existing or new buildings and are ideal for open doorways.

Units are best mounted horizontally above the door to enable high-level warm air to be re-circulated to working level. Where overdoor mounting is not possible, alternative units are available which may be mounted vertically at one or both sides of the door.

Model Range

- Nine models, for door widths from 2 metres to 6.7 metres
- Suitable for doorways up to six metres high
- Heat outputs from 18 to 210 kW
- Choice of ambient, gas, electric or LPHW units
- Units may be specified for either use on natural gas (G20) or propane (G31)
- Standard units are suitable for horizontal mounting over the top of a door. For applications requiring vertical air curtains special 'tailor made' units are available

The Problem

When doors are opened in heated buildings, outside, colder, more dense air flows in through the bottom half of the door opening, whilst warm internal air flows out through the upper part of the doorway.

Conversely, in air-conditioned buildings or cold stores, the colder, more dense internal air spills out at low level and is replaced by warm, moist air.



Without air curtain

Features

- Lower energy bills; air curtains provide an effective barrier to minimise the loss of warm air through open doors
- Complement and improve efficiency of conventional heating systems
- Allow doors to be left open for fork lift access
- Heated units can operate when the door is closed to provide supplementary heating
- Models are supplied to site in modular format for ease of

handling

- All models are supplied with remote control panels
- Optional fan speed control is available on all models



The Solution

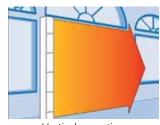
The installation of an energy saving air curtain provides a barrier of air that defects the natural convection airflow keeping conditioned air inside the building.

The AB designs provide air at a critical velocity, volume flow and temperature for optimum performance.

AB air curtains may be mounted horizontally or vertically to suit space or structure



Technical Date



Horizontal mounting

Vertical mounting

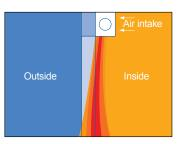
The Technology

In order to achieve efficient low energy solutions, the air jet width, velocity and pattern of the airflow is crucial. Reznor units incorporate the following design features for optimum performance:

- Uniform linear flow across the full door width .
- Fan speed control with extra width adjustable air jet for improved wind resistance.

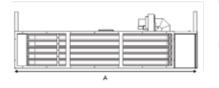
Installation considerations:

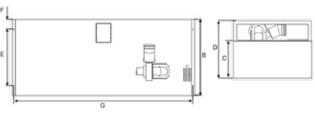
- Air curtains should be situated as close to the open door as possible
- The selected air curtain should be wider than the opening
- The air curtain should be commissioned to ensure the most efficient fan and heat settings are selected




Model		AB175-2	AB225-2	AB350-2	AB400-2	AB450-2	AB525-2	AB575-2	AB625-2	AB675-2
Maximum door width Maximum mounting height Number of modules Number of fans	mm mm	1750 6000 1 3	2250 6000 1 4	3500 6000 2 6	4000 6000 2 7	4500 6000 2 8	5250 6000 3 9	5750 6000 3 10	6250 6000 3 11	6750 6000 3 12
Maximum air volume	m³/h	11,000	13,000	22,000	24,000	26,000	33,000	35,000	37,000	39,000
Maximum heating capacity Gas Electric Hot water Steam	kW kW kW kW	40 18 60 60	54 24 70 70	80 36 120 120	94 42 130 130	108 48 140 140	120 54 180 180	134 60 190 190	148 66 200 200	162 72 210 210
Electrical supply	V	230V 1 ph 50 Hz		415V 3 ph 50 Hz						
Current rating per fan	А	5.2 full load current								

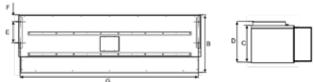
Gas fired unit





Ambient, hot water & electric unit





Dimensions											
Model		Amb	pient*	G	as	Electric					
		AB175-2	AB225-2	AB175-2	AB225-2	AB175-2	AB225-2				
А	mm	1750	2250	1750	2250	1750	2250				
В	mm	523	523	951	951	722	722				
С	mm	456	456	456	456	456	456				
D	mm	507	507	700	700	507	507				
E	mm	260	260	820	820	260	260				
F	mm	86	86	125	125	86	86				
G	mm	1692	2192	1710	2210	1692	2192				
Weight	kg	92	114	185	230	133	145				

*The coils for Hot water heated units are custom built for each order. Please allow an additional 300 mm of clearance at the sides for these units Other products in the Reznor range:-

- Warm air heaters
- Radiant heating
- Destratification fans
- Heating & ventilation units
- Packaged rooftop units
- Air induction systems
- Gas fired heater modules
- Evaporative cooling

NORTEK GLOBAL HVAC (UK) LTD Fens Pool Avenue Brierley Hill West Midlands DY5 1QA United Kingdom

> Tel: +44 (0)1384 489 250 Fax: +44 (0)1384 489 707

reznorsales@nortek.com



Registered in England No. 01390934 | Registered Office The Colmore Building, Colmore Circus Queensway Birmingham B4 6A Nortek Global HVAC is a registered trademark of Nortek Global HVAC Limited. Because of continuous product innovation, Nortek Global HVAC reserves the right to change product specification without due notice.