





SETTE


Bus Shelter











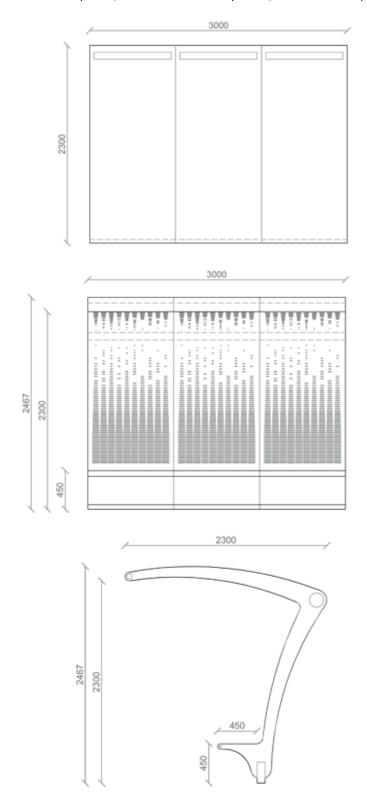


SETTE

Bus Shelter

Max Dimensions:

Height tot.: 2467 mm | Height seat: 450 mm | Length: 3000 mm | Width tot.: 2300 mm



Description:

This element of street furniture, designed as a modern sculpture, combines form and function in an innovative way, away from the usual way of designing the shelters. It consists of a modular structure in steel uprights anchored to the floor by foundations, and suitably spaced from a secondary structure in tubular steel. The structure is completely wrapped in

contoured edges that cross laser around the perimeter and that make clean and compelling design. Special effects are obtained by the insertion of luminaires agreement, sealed, all internal agreement between each pillar structure.