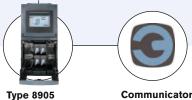
MS03





Type MS03 can be combined with...



Online Analysis System

The device is a conductivity measurement sensor. It is used within the Online Analysis System Type 8905 by being plugged into a spare fluidic backplane slot.

The conductivity of water follows in general the content of dissolved substances in the water. Not only the absolute value at each moment is an indicator for the continuity of the water quality, but quick changes in the conductivity may indicate unwanted change in the water. A rising or falling value can also be used as an indicator for process feedback in specific treatment steps.

The device contains a 2-electrode sensor for resistive measurement of conductivity.

The electrical and fluidic connections are made via the connection panel of the system. The sensor cube is communicating via büS, so the recognition at the Online Analysis System is fully automatic. When plugging into a system you will find the sensor in the list of büS members for further customized adjustments.

# **Conductivity Sensor Cube**

- Fully compatible with büS systems and a wide range of further analysis sensor cubes
- Resistive 2-electrode sensor
- Modular sensor cube for hot swap (exchange during operation)
- Minimal sample water flow needed

General data		
Compatibility	with Online Analysis System Type 8905	
	(see corresponding data sheet)	
Materials		
Housing / Lever / Seal	PPE+PS / PC / EPDM	
Electrical connection	Plugging/unplugging into backplane of the Type 8905	
Fluidic connection	Plugging/unplugging into backplane of the Type 8905	
Conductivity sensor	graphite 2-electrode system, C = 1	
Temperature sensor	Pt1000 Class B, contact with the water sample	
Conductivity measurement Measuring range Measurement deviation <sup>2)</sup> Linearity Repeatability Response time (t90) Temperature measurement Maintenance Type of medium	<ul> <li>50 μS/cm1000 μS/cm <sup>1)</sup></li> <li>±2% of measured value</li> <li>±0.2% of full scale</li> <li>±0.2% of full scale</li> <li>&lt; 5 s</li> <li>0+50°C (+32+122°F)</li> <li>12 months nominal, depending on the water quality</li> <li>Water without particles: drinking water, industrial water</li> </ul>	
pH value	pH 4pH 9	
Sample water temperature	+3+40°C (+37+104°F)	
Sample water pressure	PN3	
Sample water flow range	> 6 l/h	
Measurement compensation	Temperature compensated	
<sup>1)</sup> Measurement up to 10 mS/cm possible at limited measurement deviation <sup>2)</sup> = "measurement bias" as defined in the standard JCGM 200:2012		
Environment		
Ambient temperature Operating Storage (only never used sensor cube)	0+40°C (+32+104°F) -10+60°C (+14+140°F)	
Relative humidity	< 90%, without condensation	
Height above sea level	max. 2000 m	

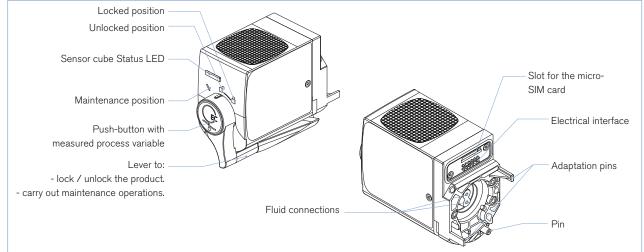
MS03



Electrical data		
Operating voltage	24 V DC through the backplane of the system Type 80 via büS	
Power consumption	0.8 VA	
Internal communication	through büS (Bürkert bus)	
External communication by status LED	According to NAMUR NE 107	
Standards, directives and certif	ications	
Protection class acc. to EN 60529	IP65, when plugged in the fluidic backplane IP20, as standalone product	
Standard and directives CC	The applied standards, which verify conformity with the EU Directives, can be found on the EU Type Examination Certifi- cate and/or the EU Declaration of conformity (if applicable)	
Certification UL-Recognized for US and Canada	pending	

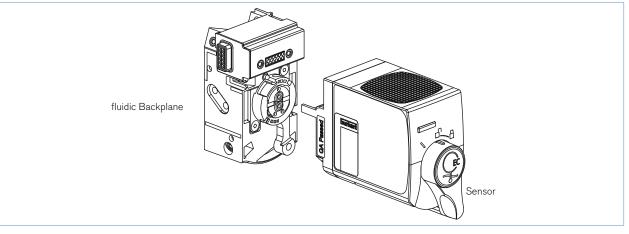
### Design and principle of operation

The sensor cube gets the sample water through the fluidic backplane, in which it is plugged in. The measurement is an graphite 2-electrode system.



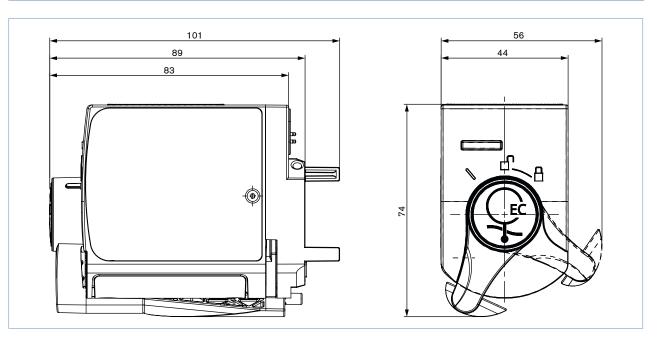
# Installation into the Online Analysis System Type 8905

To operate a conductivity sensor cube it is necessary that a spare fluidic backplane is available. It can be installed in a compact system Type 8905 or in a customized version.





# Dimensions [mm]



### Ordering information and chart - Conductivity sensor cube

The conductivity sensor cube must be operated within a system. Please refer to the order information for Online Analysis System Type 8905 or contact your Bürkert representative.

Description	ltem no.
Conductivity sensor cube	567 632

# Ordering chart - accessories and spare parts

Description	ltem no.
Calibration solution, 300 ml, 100 $\mu$ S	440 017
Calibration solution, 300 ml, 706 $\mu$ S	440 018

To find your nearest Bürkert facility, click on the orange box ightarrow

www.burkert.com

In case of special application conditions, please consult for advice.

Subject to alteration. © Christian Bürkert GmbH & Co. KG

1611/6\_EU-en\_00895265